

.03

Weatherproof Multi-turn Actuators

BT RANGE

>BT range The complete solution for multi-turn electric actuation



Heavy duty design

Full aluminium enclosure

coating Grey & Azure Blue

protected by durable powder



BT3 - BT6L - BT6 - BT14 - BT25 - BT50 LOGIC version

BT3 - BT6L - BT6 - BT14 - BT25 - BT50 NTELLI+® version

Product overview



local commands

through 2 buttons + 1 padlockable selector

Product benefits

MODULARITY DEDICATED TO PERFORMANCE

• Innovative, reliable & unique design

- > Fully new and unique design for Multi-turn actuation based on market requirements and BC design experience and methodology
- > Product architecture, torque range and speed range adapted to customers' requirements
- > Heavy duty design: IP68, doublesealing protection, powder coating (up to C5-M).
- > Innovative features: new camblock system unaffected by vibration, adjustable torque sensor, new design with internal modularity for compact solution...

• Enhanced performance for the most-demanding conditions

- > From 30Nm (adjustable to 12Nm) to 500Nm (direct) and more with gearboxes
- > Wide range of speed up to 180rpm to address all types of applications
- > Wide stem acceptance with an easy to install and watertight stem cover
- > Self-locking at all speed without any additional component*
- > High resolution modulating Class III+ (Duty Performance and Endurance Higher Level than Standard EN15714-2)
- > S4 Motor Service Duty on all models

- Easy to install & maintain
- > Easy commissioning: non-intrusive setting for LOGIC and INTELLI+® versions, quick connector option, configurable relays on electronic versions...
- > Large LCD display on electronic versions for user-friendly commissioning and local commands. Easily orientable (4-way direction) in few clicks
- > Declutch-free manual override for quick intervention on site
- > BC APP: Bernard Controls new mobile application for setting, operating, troubleshooting and easy access to documentation
- > Fieldbus available as an option, including common market standard protocols: Profibus (DPV1, Simple or Redundant), Modbus (Simple or Redundant)...

• INTELLI+® advanced control solution

- > User-friendly and intuitive controls with LCD display that gives a clear status of the actuator and of the control system
- > Advanced monitoring and diagnostic functions of INTELLI+® Integrated Control: Emergency Shut Down (ESD), Partial Stroke Test (PST), programmable timer, alarm customization, programmable signaling relays, operation monitoring...

New mobile application BC App

"Set up your actuator and more in a few clicks!"

- > Set up & Operate your actuator using your mobile phone
- > Get access to clear descriptions of alarms, troubleshooting
- functions, documentation, Bernard Controls Assistance > Upload & change the full actuator configuration in one step
- > Even complex settings are made easier

Bluetooth

communication

>BT RANGE

Weatherproof Multi-turn Actuators

Range Overview

A new range of multi-turn electric actuators made up of 6 models with or without integrated controls



BT LOGIC

BT3-BT6L-BT6-BT14-BT25-BT50

- 1x110 VAC 50Hz
- 1x115/120 VAC 60Hz
- 1x220/230 VAC 50/60Hz
- 3x200/220 VAC 50/60Hz
- 3x230 VAC 50/60Hz
- 3x240 VAC 50Hz
- 3x360 VAC 60Hz
- 3x380/400 VAC 50/60Hz
- 3x415/550 VAC 50Hz
- 3x440 VAC 50/60Hz
- 3x460/480 VAC 60Hz
- 3x575/660 VAC 60Hz
- 3x600 VAC 50/60Hz
- Other voltages on request

On-Off Class A+ as standard

> OPTIONS

- + Low temp. -40°
- + Class B+
- + Class III+
- + Analog Positioner
- + Position & Torque Transmitter
- + 4 additional signaling relays
- + Profibus DPV1 Single
- + Modbus RTU Single
- + Ouick connector
- + C5 Protection
- + Padlockable HMI protection



BT INTELLI+®

BT3-BT6L-BT6-BT14-BT25-BT50

- 1x110 VAC 50Hz
- 1x115/120 VAC 60Hz
- 1x220/230 VAC 50/60Hz
- 3x200/220 VAC 50/60Hz
- 3x230 VAC 50/60Hz
- 3x240 VAC 50Hz
- 3x360 VAC 60Hz
- 3x380/400 VAC 50/60Hz
- 3x415/550 VAC 50Hz
- 3x440 VAC 50/60Hz
- 3x460/480 VAC 60Hz
- ☐ 3x575/660 VAC 60Hz
- 3x600 VAC 50/60Hz
- Other voltages on request

On-Off Class A+ as standard

> OPTIONS

- + Low temp. -40°
- + Class B+
- + Class III+
- + Analog Positioner
- + Position & Torque Transmitter
- + 4 additional signaling relays
- + Profibus DPV1 Single or Redundant
- + Modbus RTU Redundant
- + Quick connector
- + C5 Protection
- + Padlockable HMI protection



Contents

Product specifications - BT LOGIC

BT LOGIC			
PRODUCT SPECIFICATIONS			
		All BT actuators include motor with thermal protection, gear case, emergency handwheel, position sensor, torque sensor and anti condensation heater. BT LOGIC models also include:	
	Description	 integrated controls built-in motor reversing starters local commands with large LCD display Wide range of number of turns: 4 à 2450 	
GENERAL	Torque range	• BT3 = 12 to 30 Nm • BT6L = 24 to 60 Nm • BT6 = 24 to 60 Nm • BT14 = 56 to 140 Nm • BT25 = 100 to 250 Nm • BT50 = 200 to 500 Nm	
	Duty Classification	Adapted to process requirements: • On-Off: Class A+ actuators complying with EN15714-2 (Class A with improved endurance) • Inching/Positioning: Class B+ actuators complying with EN15714-2 and with improved endurance • Modulating: Class III+ actuators with higher duty performance and specification of additional performance criteria compared to EN15714-2 Class C basic design requirements	
	Casing	Aluminium casting Cover fastened by captive and stainless screws	
ENCLOSURE -	External Protection	 Type: Powder coating Protection: tested to C4 environments acc. to ISO 12944 Durability (M): 10 years Option: highly corrosive conditions: up to C5 Color: Grey & Blue - Other colors and finishes, please consult us 	
PROTECTION	Weatherproofness	IP68 NEMA 4X Relative humidity: 0 to 95%.	
	Ambient temperature range	• -20+70°C / -4 +158°F • -40°C (-40°F)	
	Vibration resistance	1g (9.8 m/s²) at 10-200 Hz. (Contact our sales teams for higher vibration levels)	
	Motor technology	TENV design (Totally-enclosed, not ventilated) 3-phase or single-phase asynchronous motor, Class F insulation and Class B temperature rise; integrated thermal overload protection. TENV DC motors with 2-wire connection available on request for some references	
MOTOR	Motor duty rating	 On/Off operation (Class A+): S4-30% and S2-15min (as a standard), S2-30min (on option) Inching/Positioning (Class B+): S4-30% motor duty rating. Up to 360 starts per hour at peak of operation. S4-50% as option. BC Modulating (Class III+): S4-50% motor duty rating. Up to 1 200 starts per hour at peak of operation. (Voltage ±10%, frequency ±2%) 	
	Gear design	Reduction by planetary gear and largely sized worm & wheel The gears are mechanically self-locking (except BT25-BT50 127/180rpm)	
MECHANICAL SPECIFICATIONS	Manual emergency operation	Handwheel does not rotate during motor operation. • Automatic switch between manual and electrical. Priority to electric drive. • Manual control gear ratios: Standard ratio = between 11 and 55 depending on the model BT3 = ratio 30:1 BT3 = ratio 55:1 (speed 7 & 10 rpm) BT6L = ratio 30:1 BT6 = ratio 27:1 BT14 = ratio 27:1 BT125 = ratio 29:1 (speed ≤ 96rpm) BT25 = ratio 11:1 (speed > 96rpm) BT50 = ratio 29:1 (speed ≤ 96rpm) BT50 = ratio 11:1 (speed > 96rpm) BT50 = ratio 11:1 (speed > 96rpm)	

BT LOGIC PRODUCT SPECIFICATIONS			
		Actuator flanges comply with ISO 5210 (see corresponding output flange spreadsheet p.18)	
SPECIFICATIONS	Lubrication	The actuators are lubricated for the product lifetime and do not require any periodic maintenance.	
	Power supply	Actuators can operate on a wide variety of power supplies (see detail on technical handbook): • single-phase or 3-phase, DC • up to 600 V • 50 or 60 Hz	
	Bluetooth	Bluetooth (BLE 4.1) in standard	
ELECTRICAL SPECIFICATIONS	Terminal compartment	All control elements are directly connected to Quick connect terminals Internal and external earth ground rod. up to 6mm² Quick connector (on option)	
	Fuse protection	FU1: transformer primary fuse 6,3 x 32mm - 0,5A-500V + 2 automatic resettable fuses FU2 - FU3: 50mA - 500mA	
	Conduit entries	Without connector: • 1 x M25 + 2x M20 or 3 x 3/4" NPT • on option: 4 x M20 or 4 x 1/2" NPT additionnal With connector: • 1 x M25 + 6x M20 or 3 x 3/4" NPT + 4 x 1/2"NPT	
	Travel limit systems	Position: movement reading on the output shaft Position sensor: Absolute encoder (Hall effect sensor)	
POSITION & TORQUE SENSORS	Torque limiting system	 Direct mechanical torque measurement Self maintened torque information Absolute encoder sensor (Hall effect sensor) The torque limiting system is calibrated at the factory. It remains ajustable via LOGIC Non intrusive setting: ajustable torque from 40 to 100% of max torque 	
	Control	 Isolated by opto-couplers by Voltage: 10V to 60V; 90V to 250 VDC/AC (Current: 10mA at 24V) by dry contacts (using actuator isolated 24 VDC supply) Minimum pulse duration: 100ms Time of rotational direction's change: 200ms 	
	Visual position indication	A LCD screen to display the position, the torque and alarms.	
	Controls location	As standard, the LOGIC control is integrated into the actuator.	
	Local command description	 2 buttons + 1 padlockable selector A large LCD screen to display the position, the torque and alarms and to perform the settings Green/Red: Configurable LED for CLOSED/OPEN 	
	Double sealing protection	The control compartment of the actuator is fully isolated from the wiring compartment	
CONTROLS	Power circuit	Motor reversing starters (electromechanical controls for On-Off Class A+ / Inching-Positioning Class B+ / Modulating Class III+) On request: solid state relays	
	Auxiliary power supply	24VDC in standard	
	Signaling relay	3 latching relays Contact configuration: normally open or normally closed Minimum current 10mA at 5V Maximum current 5A at 250V or 5A at 30VDC (resistive load) Relay 1: Valve open Relay 2: Valve closed Relay 3: Configurable relay Additional 4 relays board as an option	
	Fault relay	Fault relay are pre-programmed (not configurable) SPDT non latching relay, in fault position when not supplied. Minimum current 10mA at 5V Maximum current 5A at 250VAC or 5A at 30VDC (resistive load)	



BT LOGIC					
	PRODUCT SPECIFICATIONS				
CONTROLS	Proportional control (option)	LOGIC Analog Positioner: Signal configurations (with integrated analog output): • Standard input signal: 4-20 mA Position output signal: 4-20mA • Torque output signal: 4-20mA Other input signal (configurable): 0-20mA, 4-12mA, 12-20mA, 0-10V Other Position output signal (configurable): 2 wires: 4-20mA; 4-12mA; 12-20mA 3/4 wires: 0-20mA; 4-20mA; 4-12mA; 12-20mA Configurable input & output signal (direct/reverse) Analogue Input: - in current: impedance of 260 Ohms - in voltage: impedance of 10 kOhms Analogue Output: - in current: maximum acceptable load of 600 Ohms/24V, external supply 12-32VDC			
	Analog Transmitter (option)	Position & Torque transmitter Position output signal: 4-20mA Torque output signal: 4-20mA Other Position output signal (configurable): 2 wires: 4-20mA; 4-12mA; 12-20mA 3/4 wires: 0-20mA; 4-20mA; 4-12mA; 12-20mA Configurable signal (direct/reverse) Analogue Output: - in current: maximum acceptable load of 600 Ohms/24V, external supply 12-32VDC			
	Settings	Non-Intrusive settings: - Adjustable via Local control - Via BC application on mobile devices with secured Bluetooth connection (to keep a high level of security, Bluetooth range is limited to 10m). All actuator settings and parameters are stored in a non-volatile EEPROM memory. Protection by password.			
	Local settings	The LOGIC can be fully set via its local display and selectors Does not require any specific setting tool Local/Off/Remote selector is padloackable Optionnal padlockable protection against sandy winds & vandalism.			
SETTINGS	Application for mobile device	BERNARD CONTROLS new mobile application is available as standard, with its bluetooth secured communication interface, and allows the user to: • Assistance to commissioning on valve • Simply set every parameters of the actuator (non-intrusive setting) • Command the actuator (open/close/stop) as a local control • Check at a glance an overview of the feedbacks information which are displayed on a large color screen of the mobile • Assistance to curative maintenance with a simple and efficient troubleshooting • Access to BERNARD CONTROLS contactinformation according to the area concerned • Access to the documentation relative to the selected and scanned actuator • Customize the actuator display • Duplicate one actuator configuration to another actuator • Check the actuator life operation • Select suitable language among 14 available languages • Identify the actuator operated valve by its valve tag and location process • Track the last user connections for traceability and safety reasons			

3/4

BT LOGIC PRODUCT SPECIFICATIONS			
Profibus DPV1 (option) FIELDBUS		 PROFIBUS-DPV1 - RS 485 Baud rate: 9.6 kbit/s up to 1.5 Mbit/s (autodetection) Communication protocol: PROFIBUS DPV1 slave-cyclic & acyclic Type of connection: single line Cable specification: Profibus certified cable only Line connection without repeater Actuators per line: 31 max. Line length: 1.2 km max. (0.75 mi) Line connection with repeaters Number of repeaters per line: 9 max 30 actuators and 1 Km max. per segment Number of actuators per line with repeater: 120 maximum Line length with 9 repeaters: 10.2 km max. (6.2 mi) Scan speed (30 units & 1.2 km): 0.1s (at a baud rate of 93.75 Kbit/s) Power supply: internal and isolated. 24VDC emergency power supply to refresh Open/Close position information in case of loss of electric supply Technical approval: operability approved by PNO (Profibus Nutzer Organisation) 	
	Modbus (option)	 MODBUS RTU - RS 485 Transmission medium: 1 shielded pair cable Functions: Half Duplex, asynchronous mode, multidrop Baud rate: 1.2k to 115 Kbit/s Format: 8 data bits, 1 stop bit, parity configurable Communication protocol: Modbus (slave) Modbus address: configurable by the actuator menu Modbus loop (option operated with Master Station) 	
COMFORMITY TO EC DIRECTIVES	Compliance with EC Directives	BT actuators comply with: • directive 2004/108/EC Electromagnetic compatibility • directive 2006/95/EC Low voltage • the following harmonised standards: EN 61000-6-4: Generic emissions standard for industrial environments; EN61000-6-2: Generic immunity standard for industrial environments: EN 60034-1: Rotating electrical machines; EN 60529: Degrees of protection provided by enclosures (IP ratings code)	
OPTIONS	Options LOGIC	Low temp40° Class B+ Class III+ Analog Positioner Position & Torque Transmitter 4 additional signaling relays Profibus DPV1 Single Modbus RTU Single Quick connector C5 Protection Padlockable HMI protection against sandy winds and vandalism	





BT INTELLI+®				
PRODUCT SPECIFICATIONS				
		All BT actuators include motor with thermal protection, gear case, emergency handwheel, position sensor, torque sensor and anticondensation heater. BT INTELLI+® models also include: integrated controls built-in motor reversing starters local commands with large LCD display Wide range of number of turns: 3 à 2450 INTELLI+® specificities: NAMUR NE 107 signaling		
GENERAL	Description	Emergency Shut Down command Partial Stroke Test Speed control (timer) Limitation of overtorque applied to valve seat Optimised positioning precision by Intelli+ self-learning algorithm Events log (last 50 alarms,) Is days log of environmental parameters: Temperature Humidity Rctuator activity Log of the last 50 valve torque curves Log of the vibrations / shocks >2g Overview of actuator lifetime temperature and vibration conditions and operation		
	Torque range	• BT3 = 12 to 30 Nm • BT6L = 24 to 60 Nm • BT6 = 24 to 60 Nm • BT14 = 56 to 140 Nm • BT25 = 100 to 250 Nm • BT50 = 200 to 500 Nm		
	Duty Classification	Adapted to process requirements: On-Off: Class A+ actuators complying with EN15714-2 (Class A with improved endurance) Inching/Positioning: Class B+ actuators complying with EN15714-2 and with improved endurance Modulating: Class III+ actuators with higher duty performance and specification of additional performance criteria compared to EN15714-2 Class C basic design requirements		
	Casing	Aluminium casting Cover fastened by captive and stainless screws		
ENCLOSURE -	External Protection	 Type: Powder coating Protection: tested to C4 environments acc. to ISO 12944 Durability (M): 10 years Option: highly corrosive conditions: up to C5 Color: Grey & Blue Other colors and finishes, please consult us 		
PROTECTION	Weatherproofness	IP68 NEMA 4X Relative humidity: 0 to 95%.		
	Ambient temperature range	• -20+70°C / -4 +158°F • -40°C (-40°F) as an option		
	Vibration resistance	1g (9.8 m/s²) at 10-200 Hz. (Contact our sales teams for higher vibration levels)		
	Motor technology	 TENV design (Totally-enclosed, not ventilated) 3-phase or single-phase asynchronous motor, Class F insulation and Class B temperature rise; integrated thermal overload protection. TENV DC motors with 2-wire connection available on request for some references 		
MOTOR	Motor duty rating	 On/Off operation (Class A+): S4-30% and S2-15min (as a standard), S2-30min (on option) Inching/Positioning (Class B+): S4-30% motor duty rating. Up to 360 starts per hour at peak of operation. S4-50% as option. BC Modulating (Class III+): S4-50% motor duty rating. Up to 1 200 starts per hour at peak of operation. (Voltage ±10%, frequency ±2%) 		

BT INTELLI+® PRODUCT SPECIFICATIONS			
	Gear design	Reduction by planetary gear and largely sized worm & wheel The gears are mechanically self-locking (except BT25-BT50 127/180rpm)	
MECHANICAL SPECIFICATIONS	Manual emergency operation	Handwheel does not rotate during motor operation. • Automatic switch between manual and electrical. Priority to electric drive. • Manual control gear ratios: Standard ratio = between 11 and 55 depending on the model BT3 = ratio 30:1 BT3 = ratio 55:1 (speed 7 € 10 rpm) BT6L = ratio 30:1 BT6 = ratio 27:1 BT14 = ratio 27:1 BT25 = ratio 29:1 (speed ≤ 96rpm) BT25 = ratio 11:1 (speed > 96rpm) BT50 = ratio 29:1 (speed ≤ 96rpm) BT50 = ratio 11:1 (speed > 96rpm)	
		Maximum rim force to apply conform to EN 12570 Octuator finance and the with ISO 5210. Octuator finance and the with ISO 5210.	
	Output flange	Actuator flanges comply with ISO 5210 (see corresponding output flange spreadsheet p.18)	
	Lubrication	The actuators are lubricated for the product lifetime and do not require any periodic maintenance.	
	Power supply	Actuators can operate on a wide variety of power supplies (see detail on technical handbook): • single-phase or 3-phase, DC • up to 600 V • 50 or 60 Hz	
	Bluetooth	Bluetooth (BLE 4.1) in standard	
ELECTRICAL SPECIFICATIONS	Terminal compartment	All control elements are directly connected to Quick connect terminals Internal and external earth ground rod. up to 6mm² Quick connector (on option)	
	Fuse protection	FU1: transformer primary fuse 6,3 x 32mm - 0,5A-500V + 2 automatic resettable fuses FU2 - FU3: 50mA - 500mA	
	Conduit entries	Without connector: • 1 x M25 + 2x M20 or 3 x 3/4" NPT • on option: 4 x M20 or 4 x 1/2" NPT additionnal With connector: • 1 x M25 + 6x M20 or 3 x 3/4" NPT + 4 x 1/2"NPT	
	Travel limit systems	Position: movement reading on the output shaft Position sensor: Absolute encoder (Hall effect sensor)	
POSITION & TORQUE SENSORS	Torque limiting system	Direct mechanical torque measurement Self maintened torque information Absolute encoder sensor (Hall effect sensor) The torque limiting system is calibrated in factory. It remains ajustable via INTELLI+® (non intrusive setting) Non intrusive setting: ajustable torque from 40 to 100% of max torque	
	Control	Isolated by opto-couplers by Voltage: 10V to 60V; 90V to 250 VDC/AC (Current: 10mA at 24V) by dry contacts (using actuator isolated 24 VDC supply) Minimum pulse duration: 100ms Time of rotational direction's change: 200ms	
	Visual position indication	A LCD screen to display the position, the torque and alarms.	
CONTROLS	Local command description	 2 buttons + 1 padlockable selector A large LCD screen to display the position, the torque and alarms and to perform the settings Green/Red: Configurable LED for CLOSED/OPEN 	
	Controls location	As standard, the INTELLI+® control is integrated into the actuator. On option, controls can be mounted in a separated box (max distance between actuator and controls 50m).	

2/5

BT INTELLI+® PRODUCT SPECIFICATIONS			
	PRODUCTS	PECIFICATIONS	
	Double sealing protection	The control compartment of the actuator is fully isolated from the wiring compartment	
	Power circuit	Motor reversing starters (electromechanical controls for On-Off Class A+ / Inching-Positioning Class B+ / Modulating Class III+) On request: solid state relays	
	Auxiliary power supply	24VDC in standard	
	Signaling relay	 3 latching relays Contact configuration: normally open or normally closed Minimum current 10mA at 5V Maximum current 5A at 250V or 5A at 30VDC (resistive load) Configurable relays Additional 4 relays board as an option All configurable relays 	
	Fault relay	 Fault relay configurable SPDT nonlatching relay, in fault position when not supplied Minimum current 10mA at 5V Maximum current 5A at 250VAC or 5A at 30VDC (resistive load) 	
CONTROLS	Proportional control (option)	INTELLI+® Analog Positioner: Signal configurations (with integrated analog output): • Standard input signal: 4-20 mA Position output signal: 4-20mA • Torque output signal: 4-20mA Other input signal (configurable): 0-20mA, 4-12mA, 12-20mA, 0-10V Other Position output signal (configurable): 2 wires: 4-20mA; 4-12mA; 12-20mA 3/4 wires: 0-20mA; 4-20mA; 4-12mA; 12-20mA Configurable input 6 output signal (direct/reverse) Analogue Input: - in current: impedance of 260 Ohms - in voltage: impedance of 10 kOhms: Analogue Output: - in current: maximum acceptable load of 600 Ohms/24V, external supply 12-32VDC	
	Analog Transmitter (option)	Position & Torque transmitter Position output signal: 4-20mA Torque output signal: 4-20mA Other Position output signal (configurable): 2 wires: 4-20mA; 4-12mA; 12-20mA 3/4 wires: 0-20mA; 4-20mA; 4-12mA; 12-20mA Configurable signal (direct/reverse) Analogue Output: - in current: maximum acceptable load of 600 0hms/24V, external supply 12-32VDC	
SETTINGS	Settings	Non-Intrusive settings: - Adjustable via Local control - Via BC application on mobile devices with secured Bluetooth connection (to keep a high level of security, Bluetooth range is limited). All actuator settings and parameters are stored in a non-volatile EEPROM memory. Protection by password.	
	Local settings	The INTELLI+® can be fully set via its local display and selectors Does not require any specific setting tool Local/Off/Remote selector is padloackable Optionnal padlockable protection against sandy winds & vandalism.	

3/5

BT INTELLI+®			
PRODUCT SPECIFICATIONS			
SETTINGS	Application for mobile device	BERNARD CONTROLS new mobile application is available as standard, with its bluetooth secured communication interface, and allows the user to: • Assistance to commissioning on valve • Simply set every parameters of the actuator (non-intrusive setting) • Command the actuator (open/close/stop) as a local control • Check at a glance an overview of the feedbacks information which are displayed on a large color screen of the mobile • Assistance to curative maintenance with a simple and efficient troubleshooting • Access to BERNARD CONTROLS contact information according to the area concerned • Access to the documentation relative to the selected and scanned actuator • Customize the actuator display • Log the System Alarms and Warnings following NAMUR NE 107 codification • Duplicate one actuator configuration to another actuator • Check the actuator life operation • Select suitable language among 14 available languages • Identify the actuator operated valve by its valve tag and location process • Track the last user connections with date/time for traceability and safety reasons	
FIELDBUS	Profibus DPV1 (option)	 PROFIBUS-DPV1 - RS 485 Baud rate: 9.6 kbit/s up to 1.5 Mbit/s (autodetection) Communication protocol: PROFIBUS DPV1 slave-cyclic & acyclic Type of connection: single line or redundant line (redundant option) Cable specification: Profibus certified cable only Line connection without repeater Actuators per line: 31 max. Line length: 1.2 km max. (0.75 mi) Line connection with repeaters Number of repeaters per line: 9 max 30 actuators and 1 Km max. per segment Number of actuators per line with repeater: 124 maximum Line length with 9 repeaters: 10.2 km max. (6.2 mi) Scan speed (30 units & 1.2 km): 0.1s (at a baud rate of 93.75 Kbit/s) Power supply: internal and isolated via INTELLI+®. 24VDC emergency power supply to refresh Open/Close position information in case of loss of electric supply Technical approval: operability approved by PNO (Profibus Nutzer Organisation) Redundancy available as an option Bus continuity: keep bus continuity in case of actuator removal (option) 	
	Modbus Redundant (option)	MODBUS RTU - RS 485 Redundant Transmission medium: 1 shielded pair cable Functions: Half Duplex, asynchronous mode, multidrop Baud rate: 1.2k to 115 Kbit/s Format: 8 data bits, 1 stop bit, parity configurable Communication protocol: Modbus (slave) Modbus address: configurable by the actuator menu Modbus loop (option operated with Master Station)	
	HART (option)	Interface: HART, 4-20mA current, FSK modulation Transfer speed: 1.2 kbit/s Protocol: HART 7.4 Impedance: 250 Ohms Power consumption: Internal by Intelli+ transformer, External power supply for 4-20mA loop only Actuator configuration: Available through EDD file Connection line: Point-to-Point or Multi-drop Technical approval: approved by Hart Communication Foundation	
	Other Fielbus (option)	Other fieldbus on request	
COMFORMITY TO EC DIRECTIVES	Compliance with EC Directives	BT actuators comply with: • directive 2004/108/EC Electromagnetic compatibility • directive 2006/95/EC Low voltage • the following harmonised standards: EN 61000-6-4: Generic emissions standard for industrial environments; EN61000-6-2: Generic immunity standard for industrial environments: EN 60034-1: Rotating electrical machines; EN 60529: Degrees of protection provided by enclosures (IP ratings code)	

BT INTELLI+® PRODUCT SPECIFICATIONS		
OPTIONS	INTELLI+® Options	Low temp40° Class B+ Class III+ Position & Torque Transmitter (current loop) Analog Positioner Fieldbus interface (Single or Redundant) 4 additionnal signaling relays Quick connector Separated control box C5 Protection Padlockable HMI protection against sandy winds and vandalism

Output flanges

	C / B3 / B4 COUPLINGS INTERFACES DE TYPES C/B3/B4	A / B1 / B2 COUPLINGS INTERFACES DE TYPES A/B1/B2
BT3 / BT6L	F10	F07 and F10 / F07 et F10 (F05 on request)
BT6 / BT14	F10 standard / F14 option	F10 and F14 / F10 et F14
BT25 / BT50	F14 standard / F16 option	F14 standard / F16 option

NOTES		

Solutions Overview



сомраст

COMPLETE

The essentials

NEW RANGES OF ACTUATORS AQ, AQL, AQXL, AT & BT



The only application that allows not only to set up your actuator in a few clicks, but also to improve the reliability of your process thanks to key features and data for preventive maintenance. Compatible with our new controls: LOGIC (v2) & INTELLI+® (v3)



WEATHERPROOF RANGES



Ouarter-turn AOL RANGE

- 15 to 70 Nm (direct mount)
- Type of Controls: > Electromechanical SWITCH
- BC Duty & Modulating Classification



On-Off A



- Environment:
- > IP 68 / C4 (High paint protection option C5)
- > T:-20°C ...+60°C



Quarter-turn AQ RANGE



• 50 to 10,000 Nm (up to 800 Nm direct mount) Up to 1,000,000 Nm on request

• Type of Controls: > Electromechanical SWITCH > Smart LOGIC (v2)

• BC Duty & Modulating Classification



Inching R





Environment:

> IP 68 / C4 (High paint protection option C5)

> T: -20°C ...+70°C (Low T° option -40°C)




Multi-turn AT RANGE



• 30 to 500 Nm (direct mount) | Up to 32,000 Nm on request







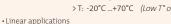
BC Duty & Modulating Classification





• Environment: > IP 68 / C4 (High paint protection option C5)

> T: -20°C ...+70°C (Low T° option -40°C)





EXPLOSIONPROOF RANGES



ULTRA

Ouarter-turn AOXL RANGE



· Compliance with international explosion proof standards: ATEX, IEC-Ex,

- Type of Controls: > Electromechanical SWITCH
- BC Duty & Modulating Classification



Positioning





· Linear applications

WEATHERPROOF RANGES

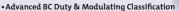


The dedicated solutions



Multi-turn BT RANGE


- 30 to 500 Nm (direct mount) | Up to 32,000 Nm on request
- •10 to 180 rpm (direct mount)
- Type of Controls: > Smart INTELLI+®(v3)
- · Wiring: Double-sealing as standard
 - > New terminal plate with pins for easy wiring
 - > Ouick Connector











> T: -20°C ...+70°C Low T° (Low T° option -40°C)

· Linear applications

SPECIAL REOUESTS

Ouarter-turn SO RANGE

- 45 to 10,000 Nm (up to 800 Nm direct mount) | Up to 1,000,000 Nm on request
- With type of Controls: > Smart INTELLI+@(v2) With Fieldbus Redundant ...

· Wiring: Double-sealing with INTELLI-

Multi-turn ST RANGE

- 60 to 2,200 Nm (direct mount) | up to 20,000 Nm on request
- •10 to 120 rpm (direct mount) | High speed: up to 190 rpm (direct & <300Nm)
- With type of Controls: > Smart INTELLI+@(v2) With Fieldbus Redundant

> 511.2



CUSTOMIZED DESIGN & PROJECTS:

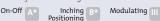
At any time and anywhere on the globe, BERNARD CONTROLS teams are available for dedicated support. From the design stage to installation, commissionina, maintenance and training. our experts help you to define and implement the most appropriate solution to your specific needs thanks to our local R&D centers, test labs, calculation tools and training center.



EXPLOSIONPROOF RANGES

Ouarter-turn & Multi-turn SOX & STX RANGES

- SQX: 80 to 800 Nm (direct) & up to 1,000,000 Nm on request
- •STX: 25 to 2,200 Nm (direct) & up to 20,000 Nm on request · Compliance with international explosion proof standards:
- ATEX, INMETRO, IEC-Ex, EAC-Ex, NEMA 7 & 9...
- Type of Controls: > Electromechanical SWITCH
 - > Hardwired > Smart INTELLI+® (v2)
- · BC Duty & Modulating Classification



- Environment: IP 68 / C3 up to C5-M / T: -20°C ...+70°C (low T° option: -60°C)
- Special configurations: Corrosion protection, Fire proofing, Extreme temperatures

FAILSAFE RANGES

Ouarter-turn Failsafe Actuators FO RANGE

Fast and shock-free reliable spring-return technology during emergency operation

- BC Duty & Modulating Classification
 - Inching B
- Environment: IP67 / C3 / T: -20°C ...+70°C (low T° option -40°C)

Failsafe Actuators FOX RANGE

• Explosionproof versions ATEX-NEMA

Ouarter-turn & Linear Failsafe FSeX RANGE

The complete combination of modern electrics and power of hydraulics

• BC Duty & Modulating Classification

- Inching : Modulating |
- Environment: IP 67 / C4 / T: -20°C ...+60°C
- · ATEX-NEMA SIL3

NUCLEAR RANGES

Nuclear classified Actuators

- · SQN & ST & SN &SD Nuclear qualified electric actuators
- +Full range of other Oualified Solutions: Ouarter-turn, Multi-turn and Linear for inside & outside containment applications; Failsafe actuators







ENERATION OF SMART CONTROLS







The main functions you expect from modern integrated controls

Advanced control solution for your critical applications!



BERNARD CONTROLS GROUP

CORPORATE HEADQUARTERS

4 rue d'Arsonval - CS 70091 / 95505 Gonesse CEDEX France / Tel.: +33 (0)1 34 07 71 00 / Fax: +33 (0)1 34 07 71 01 / mail@bernardcontrols.com

CONTACT BY OPERATING AREAS

>AMERICAS

NORTH AMERICA

BERNARD CONTROLS UNITED STATES HOUSTON

inquiry.usa@bernardcontrols.com Tel. +1 281 578 66 66

SOUTH AMERICA

BERNARD CONTROLS LATIN AMERICA inquiry.southamerica@bernardcontrols.com Tel. +1 281 578 66 66

>ASIA

CHINA

BERNARD CONTROLS CHINA & BERNARD CONTROLS CHINA NUCLEAR BEIIING

inquiry.china@bernardcontrols.com Tel. +86 (0) 10 6789 2861

KOREA

BERNARD CONTROLS KOREA SEOUL

inquiry.korea@bernardcontrols.com Tel. +82 (0)2 2183 6226

SINGAPORE

BERNARD CONTROLS SINGAPORE SINGAPORE

inquiry.singapore@bernardcontrols.com Tel. +65 65 654 227

TROISDORF (KÖLN) inquiry.germany@bernardcontrols.com Tel. +49 2241 9834 0

BERNARD CONTROLS DEUFRA

ITALY

>EUROPE

BERNARD CONTROLS BENELUX

BERNARD CONTROLS FRANCE &

inquiry.belgium@bernardcontrols.com

inquiry.holland@bernardcontrols.com

BERNARD CONTROLS NUCLEAR FRANCE

inquiry.france@bernardcontrols.com Tel. +33 (0)1 34 07 71 00

NIVELLES (BRUSSELS)

Tel. +32 (0)2 343 41 22

GONESSE (PARIS)

GERMANY

BELGIUM

BERNARD CONTROLS ITALIA RHO (MILANO) inquiry.italy@bernardcontrols.com Tel. +39 02 931 85 233

BERNARD CONTROLS RUSSIA inquiry.russia@bernardcontrols.com Tel. +33 (0)1 34 07 71 00

SPAIN

BERNARD CONTROLS SPAIN MADRID

inquiry.spain@bernardcontrols.com Tel. +34 91 30 41 139

UNITED KINGDOM

BERNARD CONTROLS UNITED KINGDOM inquiry.uk@bernardcontrols.com Tel. +44 (0)7435 266310

>INDIA, MIDDLE EAST & AFRICA

BERNARD CONTROLS AFRICA ABIDIAN - IVORY COAST inquiry.africa@bernardcontrols.com Tel. + 225 21 34 07 82

INDIA

BERNARD CONTROLS INDIA inquiry.india@bernardcontrols.com Tel. +971 4 880 0660

MIDDLE-EAST

BERNARD CONTROLS MIDDLE-EAST DUBAI - U.A.E.

inquiry.middleeast@bernardcontrols.com Tel. +971 4 880 0660

More than 50 agents and distributors worldwide. Contact details on www.bernardcontrols.com

This document and the contents here of are proprietary to Bernard Controls. It can be amended and changed without prior notice. Any unauthorized reproduction is strictly prohibited



